

RoHS Compliant

Datasheet of SAW Filter 1411 GPS

KYOCERA Part No.: SF14 1575F5UUA1

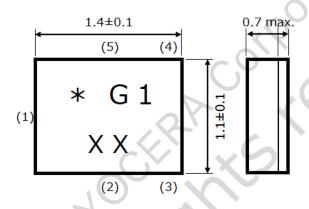


Rating

Items	Rating	Unit	Note		
Operating Temperature Range	-30 to +85	deg.C			
Storage Temperature Range	-40 to +85	deg.C			
Max Input Power	+12	dBm	5,000Hours,Ta=50deg.C, CW		
Input Port Nominal Impedance	50	ohm	Unbalance		
Output Port Nominal Impedance	50	ohm	Unbalance		

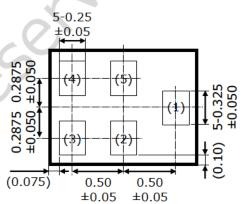
Dimensions

(Top View)



* : Identification logoG1 : Identification no.XX : Date code

(Bottom View)

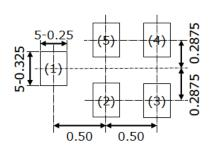


Unit: mm

Pin No.	Function		
(1)	Input		
(4)	Output		
Others	GND		

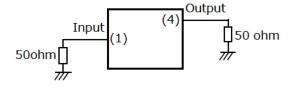
Recommendable Land Pattern

(Top View)



Measurement Circuit

(Top View)

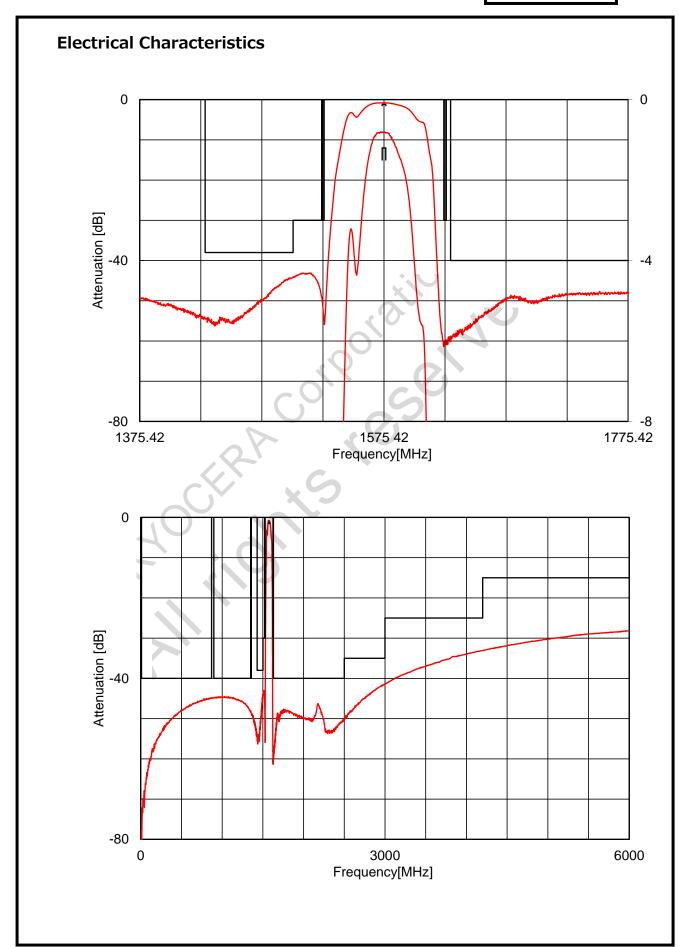




Electrical Characteristics

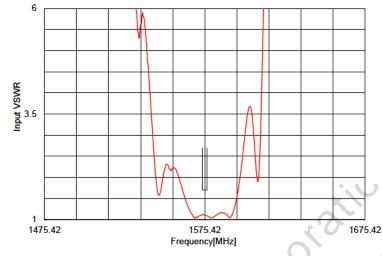
TEMS Frequency (MHz)		Characteristics			Unit	Note		
	,			min.	typ.	max.		
Nominal Center Frequency					1575.42		MHz	
Insertion Loss	1573.92	to	1576.92	-	0.8	1.2	dB	
Ripple (peak to peak)	1573.92	to	1576.92	-	0.1	0.6	dB	
Input VSWR	1573.92	to	1576.92	-	1.1	1.7	-	
Output VSWR	1573.92	to	1576.92	-	1.0	1.7	-	
Absolute Attenuation	10	to	843	40	45	-	dB	
	843	to	870	40	44	-	dB	***************************************
	898	to	925	40	44	-	dB	***************************************
	925	to	1350	40	44	V -)	dB	
	1355.25			40	49	-	dB	***************************************
	1429	to	1501	38	44	-	dB	***************************************
	1501	to	1525	30	44	_	dB	
	1525.42	- ()	30	49	-	dB	
	1625.42			30	56	-	dB	
	1630	to	1893	40	47	-	dB	•
Tock	1893	to	1920	40	48	-	dB	
	1920	to	1940	40	49	-	dB	
	1940	to	1980	40	49	-	dB	
	1980	to	2500	40	47	-	dB	
	2500	to	3000	35	41	-	dB	
	3000	to	4200	25	32	-	dB	•
	4200	to	6000	15	27	-	dB	

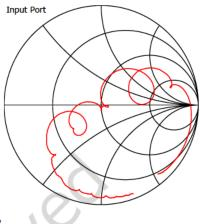


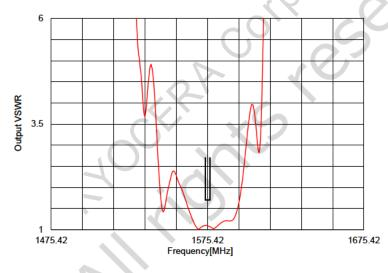


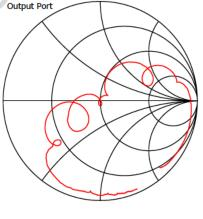


Electrical Characteristics





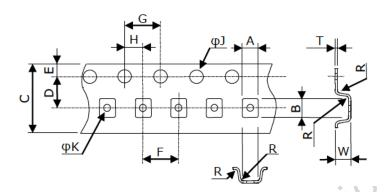






Tape & Reel Specification

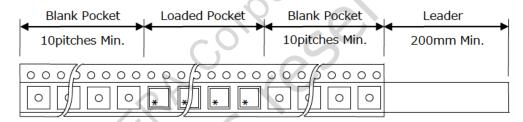
[Tape]



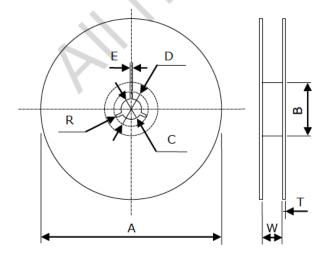
	Unit : mm
Part	Dimension
Α	1.30±0.05
В	1.60±0.05
С	8.00±0.15
D	3.50±0.05
Е	1.75±0.10
F	4.0±0.1
G	4.0±0.1
Ξ	2.00±0.05
φЈ	1.5+0.1/-0
φK	0.5±0.1
R	 0.2 Max
W	0.70±0.05
T	0 20±0.05

W: Dimension is depth of pockets.

Pulling Direction —



[Reel]



Unit:mm

Part Dimension

A 178 ± 2

B 60 ± 2

C 13.0 ± 0.2

D 21.0 ± 0.8

E 2.0 ± 0.5

R 1

W 9.5 ± 1.0

T 2.0 ± 0.2



Notice

- 1. Characteristics described in this datasheet are for references specifications shall be based on written documents agreed by each party.
- 2. Contents in this datasheet are subject to change without notice. It is recommended to confirm the latest information at the time of usage. Also, this datasheet is revised once a year. We may not be able to accept requests based on old datasheets.
- 3. Products in this datasheet are intended to be used in general electronic equipment such as office equipment, audio and visual equipment, communication equipment, measurement instrument and home appliances. It is absolutely recommended to consult with our sales representatives in advance upon planning to use our products in applications which require extremely high quality and reliability such as aircraft and aerospace equipment, traffic systems, safety systems, power plant and medical equipment including life maintenance systems.
- 4. Even though we strive for improvements of quality and reliability of products, it is requested to design with enough safety margin in equipment or systems in order not to threaten human lives directly or damage human bodies or properties by an accidental result of products.
- 5. It is requested to design based on guaranteed specifications for such as maximum ratings, operating voltage and operating temperature. It is not the scope o our guarantee for unsatisfactory results due to misuse or inadequate usage of products in the datasheet.
- 6. Operation summaries and circuit examples in this datasheet are intended to explain typical operation and usage of the product. It is recommended to perform circuit and assembly design considering surrounding conditions upon using products in this datasheet.
- 7. Technical information described in this datasheet is meant to explain typical operations and applications of products, and it is not intended to guarantee or license intellectual properties or other industrial rights of the third party or Kyocera.
- 8. Trademarks, logos and brand names used in this datasheet are owned by Kyocera or the corresponding third party.
- 9. Certain products in this datasheet are subject to the Foreign Exchange and Foreign Trade Control Act of Japan, and require the license from Japanese Government upon exporting the restricted products and technical information under the law. Besides, it is requested not to use products and technical information in the datasheet for the development and/or manufacture of weapons of mass destruction or other conventional weapons, nor to provide them to any third party with the possibility of having such purposes.
- 10. It is prohibited to reprint and reproduce a part or whole of this datasheet without permission.