

RoHS Compliant

Datasheet of SAW Duplexer 1612 Band13 Unbalanced

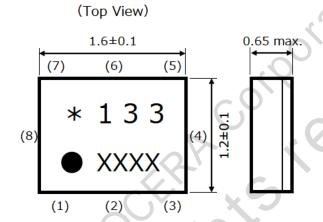
KYOCERA Part No.: SD16-0782R8UUA1



Rating

Items	Rating	Unit	Note		
Operating Temperature Range	-30 to +85	deg.C			
Storage Temperature Range	-40 to +85	deg.C			
	+31	dBm	5,000hours, Ta=50deg.C, CW		
Max Input Power (Tx port)	+31	dBm	5,000hours, Ta=50deg.C, DFT-s-OFDM		
	+29.5	dBm	5,000hours, Ta=50deg.C, CP-OFDM		
Tx Port Nominal Impedance	50	ohm	Unbalance		
Ant. Port Nominal Impedance	50+10nH//2.0pF	ohm	Unbalance		
Rx Port Nominal Impedance	50	ohm	Unbalance		

Dimensions



 ± 0.05

(Bottom View)

Unit: mm

* : Identification logo133 : Identification no.• : Index mark of pin 1

XXXX : Production code

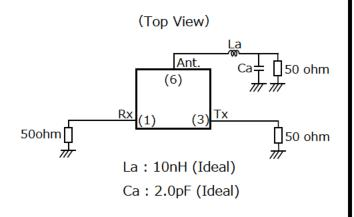
Pin No.	Function		
(1)	Rx		
(3)	Tx		
(6)	Ant.		
Others	GND		

 ± 0.05

Recommendable Land Pattern

(Top View) (1) (1) (1) (2) (3) (3) (3) (4) (4) (3) (4) (5) (5) (6) (7) (8) (7) (8) (1) (8) (1) (1) (1) (2) (3) (3)

Measurement Circuit

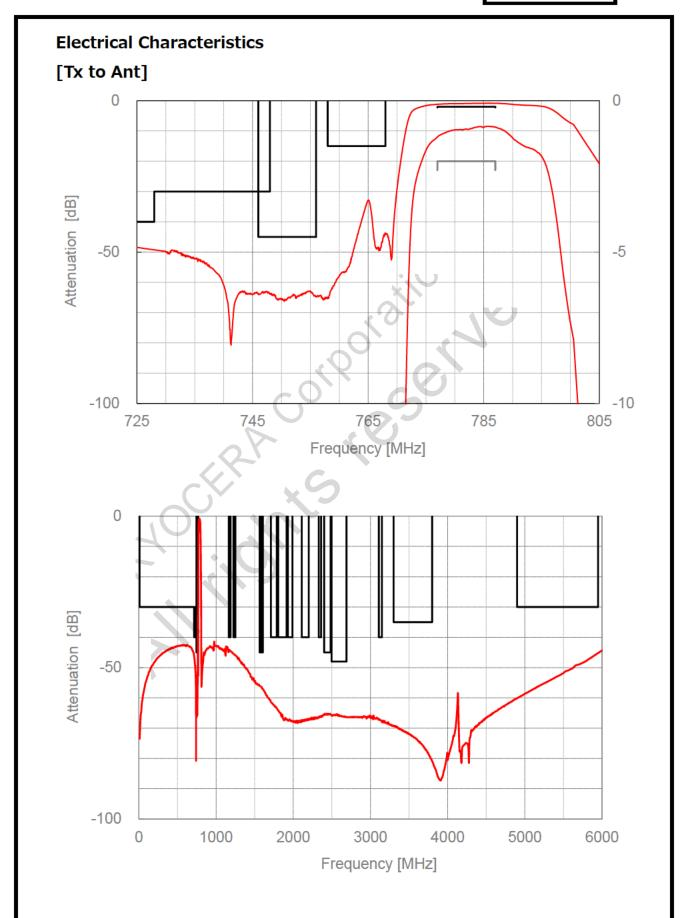




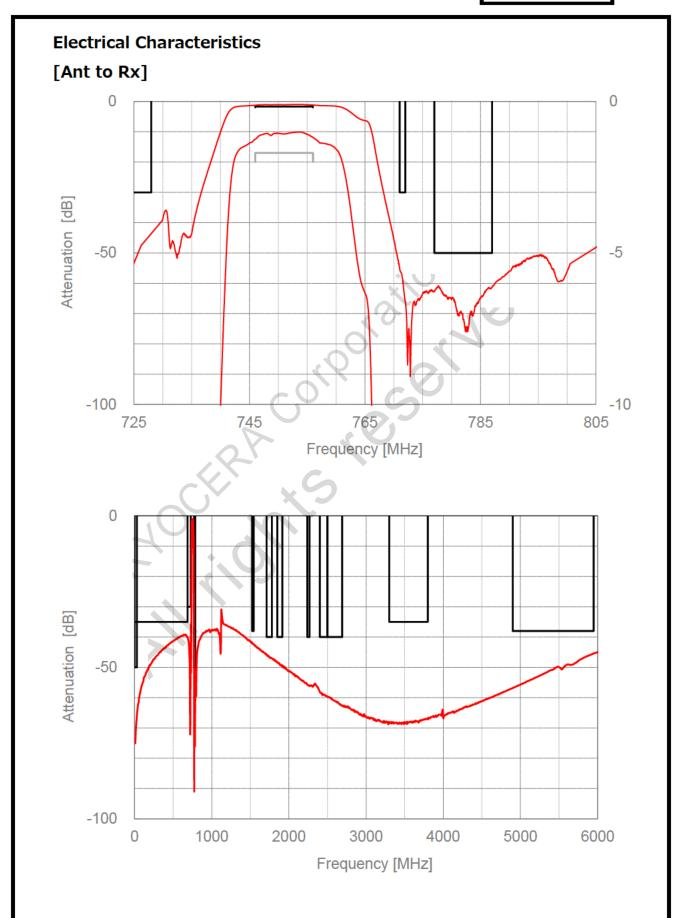
Electrical Characteristics

Items		Frequency (MHz)		Characteristics			Unit	Notes		
						Min.	Typ.	Max.		
Tx to Ant	Insertion Loss		777	_	787	-	1.2	2.0	dB	
	Ripple	Ripple		-	787	-	1.2	1.5	dB	
	VSWR	Tx	777	_	787	_	1.2	2.0	-	
		Ant	777	-	787	-	1.3	2.0	-	
Attenuation	Attenuation		10	_	716	30	43	-	dB	
			716	_	728	40	46	-	dB	
		728	_	748	30	49	-	dB	~~~	
		746	_	756	45	63	-	dB		
			758	_	768	15	33	-	dB	
			1166	_	1187	40	44	_	dB	
		1226	_	1250	40	46	1-	dB		
		1565	-	1585	45	56	<u></u>	dB		
			1597	-	1607	45	57	-	dB	
		1710	_	1785	40	61	_	dB		
			1805		1880	40	64	-	dB	
		1850	_	1915	40	66	-	dB		
		1930	-	1990	40	67	-	dB		
			2110	-	2200	40	68	-	dB	
			2331	-	2361	40	67	-	dB	
400				-	2484	45	66	_	dB	
				-	2690	48	66	_	dB	
	1()		3108	-	3148	40	68	-	dB	
		3300		3800	35	71	_	dB		
			4900	<u> </u>	5950	30	44	_	dB	
Ant to Rx	Insertion Los	s	746	_	756	-	1.2	1.7	dB	
R	Ripple	Ripple		-	756	-	0.7	1.1	dB	
	VSWR	Rx	746	-	756	-	1.5	2.0	-	
		Ant	746	_	756	_	1.6	2.0	-	
	Attenuation		1	-	686	35	39	-	dB	
		1	-	31	50	66	-	dB		
		686	_	728	30	40	-	dB		
		771	-	772	30	54	-	dB		
		777	_	787	50	61	-	dB		
		1523	_	1543	38	42	-	dB		
		1710	_	1780	40	46	-	dB		
		1850	-	1915	40	49	-	dB		
		2238	_	2268	40	56	-	dB		
			2400	_	2500	40	58	-	dB	
			2496	_	2690	40	60	-	dB	
			3300	_	3800	35	67	-	dB	
			4900	-	5950	38	45	-	dB	
x to Rx	Isolation		746	-	756	54	59	-	dB	
			777	_	787	56	61	-	dB	***************************************

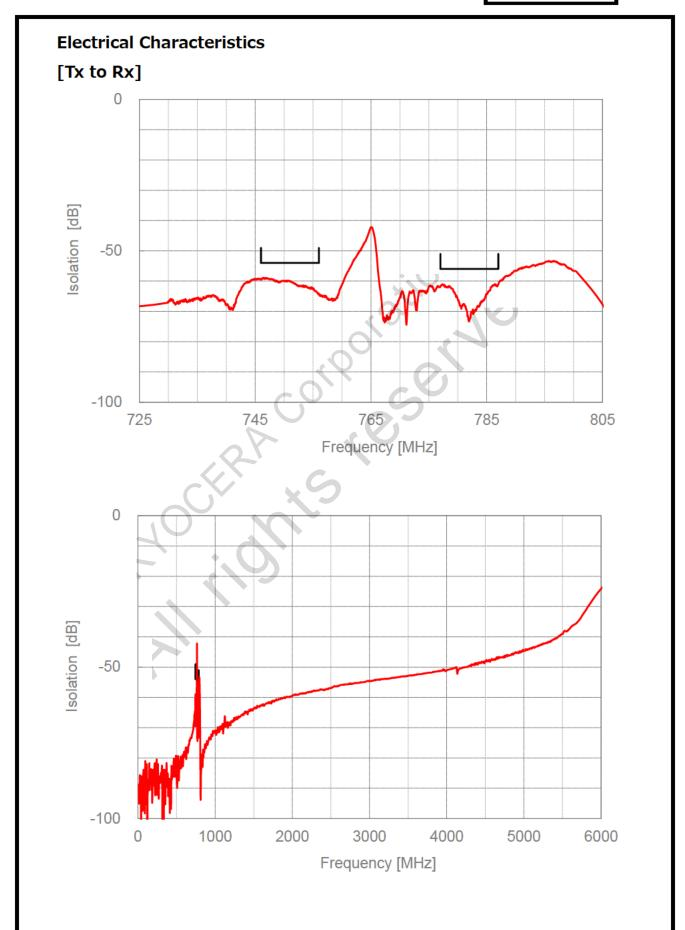




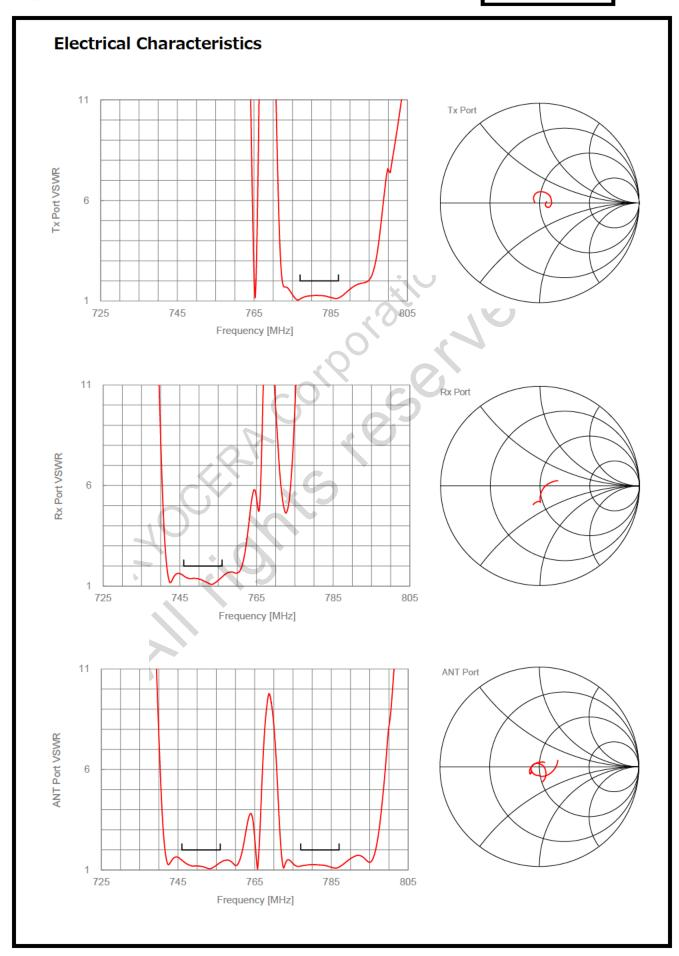








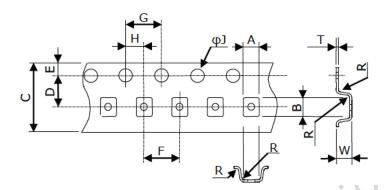






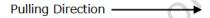
Tape & Reel Specification

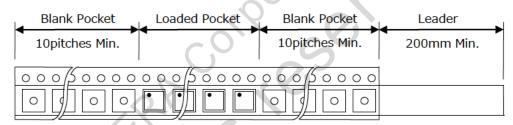
[Tape]



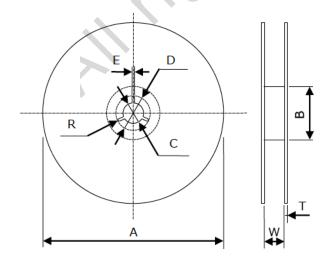
	Unit : mm
Part	Dimension
Α	1.37±0.10
В	1.80±0.10
С	8.0±0.2
D	3.50±0.05
Е	1.75±0.10
F	4.0±0.1
G	4.0±0.1
Н	2.00±0.05
φЈ	1.5+0.1/-0
R	0.2 Max
W	0.8±0.2
Т	0.20±0.05

W: Dimension is depth of pockets.





[Reel]



Unit:mm

Part Dimension

A 330 ± 2

B 100 ± 2

C 13.0 ± 0.2

D 21.0 ± 0.8

E 2.0 ± 0.5

R 1

W 9.5 ± 1.0

T 2.0 ± 0.2

8/8



Notice

- 1. Characteristics described in this datasheet are for references specifications shall be based on written documents agreed by each party.
- 2. Contents in this datasheet are subject to change without notice. It is recommended to confirm the latest information at the time of usage. Also, this datasheet is revised once a year. We may not be able to accept requests based on old datasheets.
- 3. Products in this datasheet are intended to be used in general electronic equipment such as office equipment, audio and visual equipment, communication equipment, measurement instrument and home appliances. It is absolutely recommended to consult with our sales representatives in advance upon planning to use our products in applications which require extremely high quality and reliability such as aircraft and aerospace equipment, traffic systems, safety systems, power plant and medical equipment including life maintenance systems.
- 4. Even though we strive for improvements of quality and reliability of products, it is requested to design with enough safety margin in equipment or systems in order not to threaten human lives directly or damage human bodies or properties by an accidental result of products.
- 5. It is requested to design based on guaranteed specifications for such as maximum ratings, operating voltage and operating temperature. It is not the scope of our guarantee for unsatisfactory results due to misuse or inadequate usage of products in the datasheet.
- 6. Operation summaries and circuit examples in this datasheet are intended to explain typical operation and usage of the product. It is recommended to perform circuit and assembly design considering surrounding conditions upon using products in this datasheet.
- 7. Technical information described in this datasheet is meant to explain typical operations and applications of products, and it is not intended to guarantee or license intellectual properties or other industrial rights of the third party or Kyocera.
- 8. Trademarks, logos and brand names used in this datasheet are owned by Kyocera or the corresponding third party.
- 9. Certain products in this datasheet are subject to the Foreign Exchange and Foreign Trade Control Act of Japan, and require the license from Japanese Government upon exporting the restricted products and technical information under the law. Besides, it is requested not to use products and technical information in the datasheet for the development and/or manufacture of weapons of mass destruction or other conventional weapons, nor to provide them to any third party with the possibility of having such purposes.
- 10. It is prohibited to reprint and reproduce a part or whole of this datasheet without permission.